Fixed Grip™ hand grip controllers • fully customizable & ambidextrous operation



351, FG-2, AQ1

DISTINCTIVE FEATURES

Custom configured Analog or USB outputs Rugged hand operation Readily available with TS series thumbstick Operator presence paddle option



ENVIRONMENTAL SPECIFICATIONS

- Operating Temperature: -40 °C to +85 °C (-40 °F to +185 °F)
- Storage Temperature: -40 °C to +85 °C (-40 °F to +185 °F)
- Above panel sealing: Up to IP65 (subject to final specifications)
- EMC Immunity Level (V/M): EN61000-4-8:2009
- EMC Emissions Level: EN61000-4-3: 2006
- ESD: EN61000-4-2:2008



ELECTRICAL SPECIFICATIONS

- Electrical Resistive Load: 5 A (subject to selected switch)
- Electrical Inductive Load: 3 A (subject to seleted switch)
- Low Level: 10 mA @ 30 mV (subject to selected switch)
- Electrical Life: 1 million cycles 5 A @ 28 VDC Resistive snap-action (depending on selected switch)



MECHANICAL SPECIFICATIONS

- Operating Force: 7.5 N ±2.0 N (1.69 lbf ±0.11 lbf)
- Maximum Vertical Load: 1000 N (224.8lbf)
- Maximum Horizontal Load: 600 N (134.9 lbf)
- Mechanical Angle of Movement: 40°
- Expected Life: 1 million lifecycles
- Mass/weight: 317.5 g (11.2 oz)

The company reserves the right to change specifications without notice.

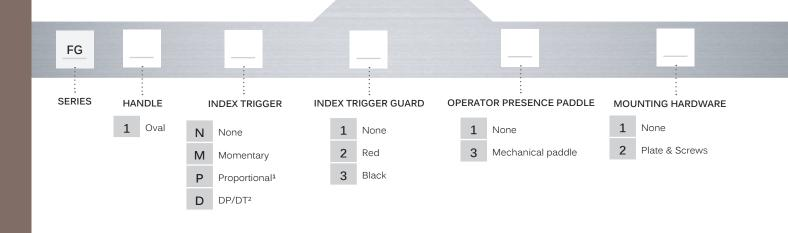


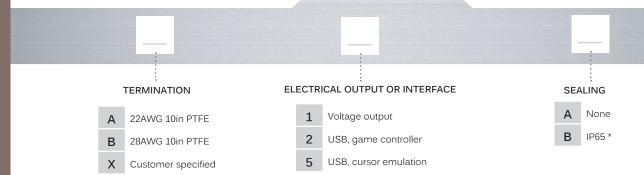


Fixed Grip™ hand grip controllers • fully customizable & ambidextrous operation



BUILD YOUR PART NUMBER





Notes:

- ¹ 0.5V to 4.5V output
- ² Double pole / double throw
- * Above panel (dependant on handle configuration)



ABOUT THIS SERIES

Notes:

- 1. Dimensions are in mm/(inch)
- 2. Faceplate

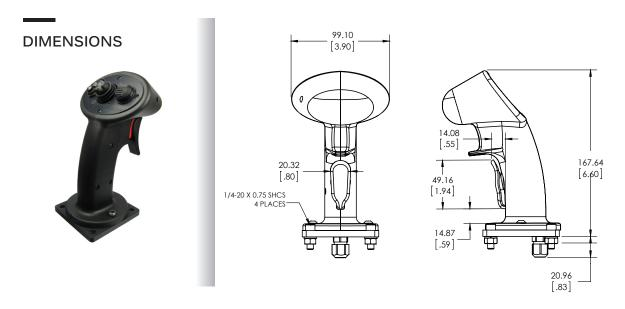
The FG series Fixed Grip hand controller features a modular faceplate that can be customized for specific applications. Ambidextrous for most configurations, the faceplate may be populated with a variety of thumb actuated switches including momentary pushbuttons, latching pushbuttons, two or three way toggle switches, 4 or 5 way trims and miniature proportional joysticks. Every FG faceplate is custom configured to order. Please consult APEM for options.

3. Index Trigger

The FG series Fixed Grip controllers may be equipped with or without an index trigger switch. Index trigger configuration options include a single pole normally open momentary switch, a double pole double throw tactile switch, or a proportional Hall effect device.

Index Trigger Options: N: None M: Momentary, single pole normally open P: Hall effect, 0.5V to 4.5V proportional output D: Double pole, double throw

Fixed Grip™ hand grip controllers • fully customizable & ambidextrous operation







Fixed Grip™ hand grip controllers • fully customizable & ambidextrous operation



USB OPTIONS

• Supply Voltage Range: 5.00 VDC

• Maximum current: 70 mA

• USB version: 2.0

• Connector style: USB-A

USB GAME CONTROLLER

Featuring USB 2.0 HID compliant interface, APEM's USB joysticks are recognized as standard HID "game controller" devices. Adhering to the HID specification, APEM's USB joysticks are plugand-play with most versions of Windows. Joystick button and axis assignments are dependent upon the controlled application.

Features

- USB 2.0 HID compliant "game controller" device
- Easy to install and operate
- Functions determined by controlled application
- 12-bit (0 to 4095) axis resolution

Termination (supplied cable)

- USB Male Type A Connector (198 cm)
- (72" +/-1") overmolded cabled Mini B to Male Type A USB connector (option 0U)
- (84" +/-1") overmolded cable Male Type A USB connector (option 2U)

USB CURSOR EMULATION

The Cursor Emulation option converts multi-axis joystick output into a mouse or cursor control device. The Cursor Emulation option is ideal for vehicle applications subjected to dirt and high vibration which makes operating a traditional cursor control device difficult. Cursor simulation is only compatible with Window OS.

Features

• HID compliant "mouse" device

Button Function

- B1: Left Mouse Click
- B2: Right Mouse Click

Termination (supplied cable)

- USB Male Type A Connector (185 cm):
 - (72" +/-1") overmolded cabled Mini B to Male Type A USB connector (option 0U)

SUPPORTED OPERATING SYSTEMS: USB GAME CONTROLLER AND CURSOR EMULATION

Windows Operating System

- Windows 7
- Windows 8.1
- Windows 10

Linux Operating System

APEM's USB joysticks are compatible with Linux, although system compatibility is not guaranteed. The user is responsible for verifying specific Linux OS compatibility.

Custom Firmware

Custom configurations and firmware is availableupon request. Available options include:

- 8-bit axis resolution
- 10-bit axis resolution
- Signed bit axis resolution
- Custom USB product name

(x)

VOLTAGE REGULATOR SPECIFICATIONS

The Voltage Regulator allows APEM's Hall effect joysticks to operate with a range of supply voltages..

Voltage Regulator - Unipolar

- Supply Voltage Range: 8-35 VDC
- Output Voltage Range: see output options
- Maximum Current: 90 mA

Voltage Regulator - Bipolar

- Supply Voltage Range: 11-35 VDC
- Output Voltage Range: ±10 VDC
- Maximum Current: 90 mA

Termination (flying leads)

• 28 AWG 20.32 cm (8.0") ±1.54 cm (1") PTFE